Level 3 - All Staff Equality duty data 2024

Gender			Disabili	Disability				
	Female	Male		No	Not Known	Yes		
Schools	3,336	861	Schools	3,060	1,051	86		

Ethnicity

	вме	Not known	Prefer not to say	White - British	White - Irish	White - Other	
Schools	275	213	77	3,355	45	2	232

Sexual Orientation

	Bisexual	Gay Man	Heterosexual / Straight	Lesbian / Gay Woman	Not known	Other	Prefer Not To Say
Schools	26	23	1,524	39	2,486	9	90

Age Band

		<20	20-24	25-29	30-34	35-39	40-44	45-49	50-54	55-59	60-64	65-69	69+	
Sch	iools	23	163	325	474	481	540	566	686	524	302	86	27	•

Religion

	Christian	No Religion	Not known	Other Religion	Prefer Not To Say
Schools	669	879	2,439	125	85

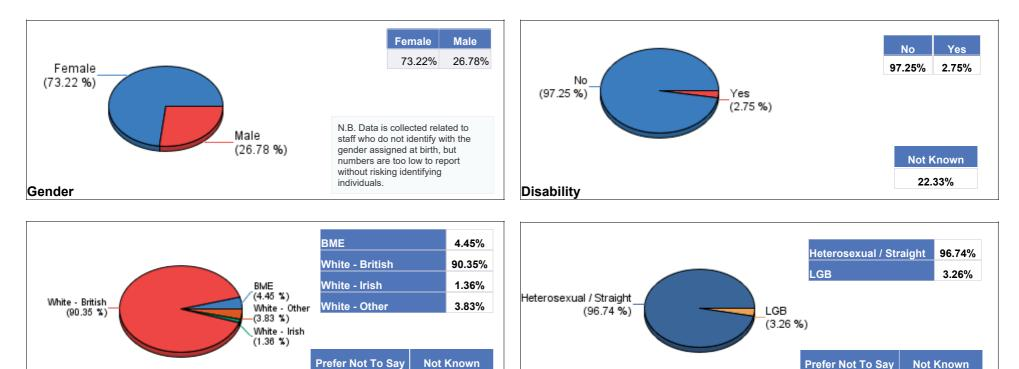
5.00%

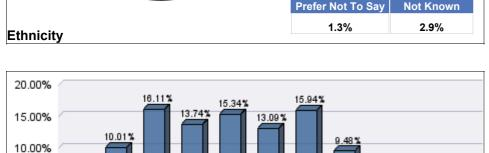
0.00%

Age Profile

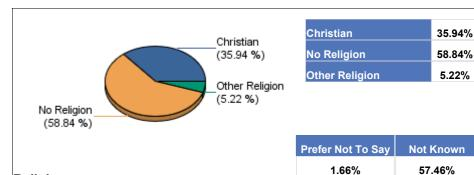
2.49%

Nursery, Primary, Secondary and Special Schools - All Staff





20-24 25-29 30-34 35-39 40-44 45-49 50-54 55-59 60-64 65-69



2.19%

58.83%



3.32%

0.36%

0.12%

69+

Sexual Orientation